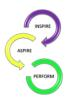



Autumn Term - MFL (KS3)



Subject	MFL
Year Group	7
Week	7 & 8 (12 th October and 19th October) See below. 9 (2 nd November) <u>click here</u>
Key online resources	Our current topic is:
	My House
	Use the www.linguascope.com website to practise the vocabulary for this topic (your teacher will have given you a login). Focus on rooms of the house and bedroom furniture from the Beginners section called "the world around me" and colours and numbers from the Beginners section called "the basics". Write the vocabulary down in the language you are studying and in English.
	Use the Atantot website to practise the topic. If you do not have the login, email your teacher.
	French: https://www.atantot.com/ks2jhabite.htm Complete Ma maison , (click forward arrow) WS , prepositions , la souris , les meubles , la chanson
	German: https://www.atantot.com/ks2wohne.htm Complete mein Haus, die Möbel, halbes Wort (click forward arrow) Präpositionen, die Maus, MA (just Haus and Möbel)
	Spanish: https://www.atantot.com/ks2vives.htm Complete mi casa, mi dormitorio, el ratón, juegos (just las habitaciones and los muebles) (click forward arrow) las prepocisiones
Additional activities	Use a full page of your book and divide it into 6 by drawing a line down the middle and then 2 lines across the page. In each box, write a sentence in the language you are studying (e.g. the lamp is on the desk) and then draw and colour a picture to show what the sentence is saying.
	Use the online dictionary link above to look up things that you would like in your ideal bedroom. Write them in a list in the language you are studying and in English.
	https://www.collinsdictionary.com/dictionary/english-french
	https://www.collinsdictionary.com/dictionary/english-german https://www.collinsdictionary.com/dictionary/english-spanish
	Learn and practice the numbers 1-10, colours, rooms of the house, bedroom furniture and prepositions (make sure you can spell them).



Autumn Term – MFL (KS3)



Subject	MFL
Year Group	8
Week	7 & 8 (12 th October and 19th October) See below. 9 (2 nd November) <u>click here</u>
Key online resources	Our current topic is: My Town
	Use the www.linguascope.com website to practise the vocabulary for this topic (your teacher will have given you a login). Focus on places in the topic login section called the world around me" and on free time activities in the Beginners section called Leisure . Write the vocabulary down in the language you are studying and in English.
	Use the Atanto t website to practise the topic. If you do not have the login, email your teacher.
	French: https://www.atantot.com/ks2jhabite.htm Complete ma ville, la région, quiz (match up 1 and match up 2) les trous
	German: https://www.atantot.com/ks2wohne.htm Complete die Stadt, die Gegend, N + C (only die Stadt and die Gegend) (click the forward arrow) die Spiele (do Match up only)
	Spanish: https://www.atantot.com/ks2vives.htm Complete la ciudad, la región, juegos (la ciudad section)
Additional activities	Use a full page of your book and divide it into 6 by drawing a line down the middle and then 2 lines across the page. In each box, write a sentence in the language you are studying (e.g. I bought some sweets) and then draw and colour a picture to show what the sentence is saying.
	Find alternative words to "great" and create a spider diagram with "it was" in the body and a different adjective on each leg. Do this diagram in the language you are studying.
	Write the vocabulary down in the language you are studying and in English.
	https://www.collinsdictionary.com/dictionary/english-french https://www.collinsdictionary.com/dictionary/english-german https://www.collinsdictionary.com/dictionary/english-spanish



Autumn Term – MFL (KS3)



Subject	MFL
Year Group	9
Week	7 & 8 (12 th October and 19th October) See below. 9 (2 nd November) <u>click here</u>
Key online	Our current topic is:
resources	Internet
	Use the www.linguascope.com website to practise the vocabulary for this topic (your teacher will have given you a login) from the Beginners section called "leisure". Write the vocabulary down in the language you are studying and in English.
	Use the Collins online English-French, or English-German, or English-Spanish to look up these key structures:
	I download I send I share I watch I purchase/buy I listen I post I write I upload
	Write the vocabulary down in the language you are studying and in English. https://www.collinsdictionary.com/dictionary/english-german https://www.collinsdictionary.com/dictionary/english-spanish
	Use the translator button
	Make up sentences (using the verbs you have just looked up) in the language you are studying and in English e.g. Tous les jours je télécharge de la musique: Every day I download music.
	Use the Atantot website to practise the topic. If you do not have the login, email your teacher.
	French: https://www.atantot.com/ks4mediainter.php Work through all the sections on the page. https://www.atantot.com/ks4mediafb.php Work through all the sections on the page.
	German: https://www.atantot.com/ks4medienquizmain.php Work through Internet and Sendung https://www.atantot.com/ks4medienunjumble.php Work through both sections.
	Spanish: https://www.atantot.com/ks4mediosunj1.php https://www.atantot.com/ks4mediosmovil.php https://www.atantot.com/ks4mediosmu1.php

Additional activities

Find alternative words to "great" and create a spider diagram with "it was and it will be" in the body and a different adjective on each leg. Do this diagram in the language you are studying.

https://www.collinsdictionary.com/dictionary/english-french https://www.collinsdictionary.com/dictionary/english-german https://www.collinsdictionary.com/dictionary/english-spanish




Autumn Term – MFL (KS4)



Subject	MFL
Year Group	10
Week	7 & 8 (12 th October and 19th October) See below 9 (2 nd November) <u>click here</u>
Key online resources	Our current topic is: Technology
	Go onto the internet and access BBC Bitesize: https://www.bbc.co.uk/bitesize/guides/zf8jf4j/revision/1
	Complete the questions and answers from the section in your book.
	Go onto the Atantot website. If you do not have the login, email your teacher.
	https://www.atantot.com/ks4mediainter.php https://www.atantot.com/ks4mediafb.php
	https://www.atantot.com/ks4mediaport.php https://www.atantot.com/ks4mediawsmain.php (just Internet section)
	https://www.atantot.com/ks4mediamamain.php (just Internet section) https://www.atantot.com/ks4mediaunj2.php
	Access the GCSE vocabulary by opening the specification and clicking on the vocabulary tab. Cover the English meaning with a sheet of paper and test yourself on the vocabulary. You will find the specification at:
	https://www.aqa.org.uk/subjects/languages/gcse/french-8658/specification-at-a-glance.
	(Note that these words are also in the booklet you were given by your teacher)
Additional activities	Complete the sections in the Technology booklet your teacher gave you.



Autumn Term - MFL (KS4)



Subject	MFL
Year Group	11
Week	7 & 8 (12 th October and 19th October) See below 9 (2 nd November) <u>click here</u>
Key online resources	The current topic is:
	Holidays
	Go onto the internet and access BBC Bitesize:
	https://www.bbc.co.uk/bitesize/topics/z778scw
	Complete the questions and answers from the section in your book.
	Use the Atantot website. If you do not have the login, email your teacher.
	https://www.atantot.com/ks4vacances.htm
	Work through each section to practise different vocabulary fields and grammatical points.
	Go onto the AQA website:
	https://www.aqa.org.uk/subjects/languages/gcse/french-8658/specification-at-a-glance
	Look at the GCSE French specification. Access the GCSE vocabulary by opening the specification and scrolling down to the vocabulary section. Test yourself on any section of the vocabulary list by covering the English meanings with some paper.
	Any words you do not know, write down.
Initial activities	Work through the tasks in the Holidays booklet you were given.