
# LEWISHAM GATEWAY CLASS E UNIT DIRECTLY OPPOSITE DLR STATION

TO LET STATION ROAD LONDON, SE13



UNIT B1 + B2 - BRICK KILN 1



# LOCATION

Located adjacent to Lewisham National Rail and DLR Stations, Lewisham Gateway offers outstanding transport connections to London Bridge in 9 minutes, Charing Cross in 17 minutes and Canary Wharf in 25 minutes. Several mixed use developments creating over 2000 new homes are being or have been constructed within Lewisham Town Centre as well as a new Cinema with associated retail and outdoor public space. Nearby occupiers include Costa Coffee, Sports Direct, Sainsburys Local, Matalan, Asda and Anytime Fitness.

### ACCOMMODATION

The unit is available immediately offered in shell condition arranged as follows.

# UNIT B1+ B2 – BRICK KILN 1 GROUND FLOOR AREA – 5,023 sq.ft -Quoting £25 psf, subject to contract.

Unit B1 – 3,712 sq.ft -Quoting £25 psf, subject to contract.

Unit B2 – 1,904 sq.ft -Quoting £25 psf, subject to contract.

Unit 2 – River Mill 2 Let to Pret

# LEASE

A new Full Repairing and Insuring lease is available for a term to be agreed.

### TIMING

Available immediately subject to contract.

#### HANDOVER CONDITION

Units will be left in shell and core with capped off services.

# RATES

To be assessed. Interested parties are advised to make their own enquires with Lewisham Council.

# EPC

EPC's will be available upon request for interested parties to review.

#### **LEGAL COSTS**

Each party to be responsible for their own legal costs incurred in this transaction .

#### VIEWINGS

Strictly by appointment only through sole agents Shelley Sandzer:

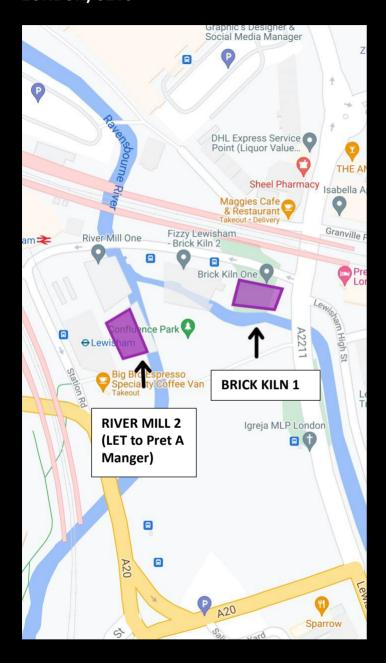
Tony Levine – <u>tony@shelleysandzer.co.uk</u> / 07828542573 Finley Day – <u>fin@shelleysandzer.co.uk</u> / 07807416076 www.shelleysandzer.co.uk

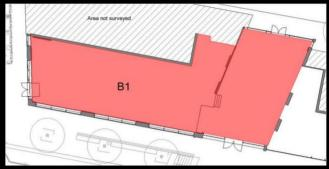
SHELLEY SANDZER GIVES NOTICE THAT THESE PARTICULARS ARE SET OUT AS A GENERAL OUTLINE ONLY FOR THE GUIDANCE OF INTENDING PURCHASERS OR LESSEES AND DO NOT CONSTITUTE ANY PART OF AN OFFER OR CONTRACT. DETAILS ARE GIVEN WITHOUT ANY RESPONSIBILITY AND ANY INTENDING PURCHASERS, LESSEES OR THIRD PARTY SHOULD NOT RELY ON THEM AS STATEMENTS OR REPRESENTATIONS OF FACT BY MUST SATISFY THEMSELVES BY INSPECTION OF OTHERWISE AS TO THE CORRECTNESS OF EACH OF THEM. NO PERSON EMPLOYED OR ENGAGED BY SHELLEY SANDZER HAS ANY AUTHORITY TO MAKE OR REPRESENTATION OR WARRANT WHATSOEVER IN RELATION TO THE PROPERTY. SHELLEY SANDZER IS THE LICENSED TRADING NAME REGISTERED LIMITED PARTNERSHIP IN ENGLAND AND WALES WITH REGISTERED NUMBER 02148209. OUR REGISTERED OFFICE AT 89 NEW BOND STREET, LONDON W1 1DA.

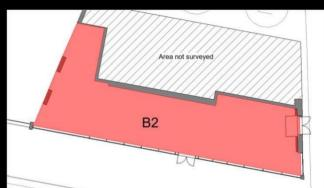
# LEWISHAM GATEWAY CLASS E UNIT DIRECTLY OPPOSITE DLR STATION

**TOLET** STATION ROAD LONDON, SE13









SHELLEY SANDZER GIVES NOTICE THAT THESE PARTICULARS ARE SET OUT AS A GENERAL OUTLINE ONLY FOR THE GUIDANCE OF INTENDING PURCHASERS OR LESSEES AND DO NOT CONSTITUTE ANY PART OF AN OFFER OR CONTRACT. DETAILS ARE GIVEN WITHOUT ANY RESPONSIBILITY AND ANY INTENDING PURCHASERS, LESSEES OR THIRD PARTY SHOULD NOT RELY ON THEM AS STATEMENTS OR REPRESENTATIONS OF FACT BY MUST SATISFY THEMSELVES BY INSPECTION OF OTHERWISE AS TO THE CORRECTNESS OF EACH OF THEM. NO PERSON EMPLOYED OR ENGAGED BY SHELLEY SANDZER HAS ANY AUTHORITY TO MAKE OR REPRESENTATION OR WARRANT WHATSOEVER IN RELATION TO THE PROPERTY. SHELLEY SANDZER IS THE LICENSED TRADING NAME REGISTERED LIMITED PARTNERSHIP IN ENGLAND AND WALES WITH REGISTERED NUMBER 02148209. OUR REGISTERED OFFICE AT 89 NEW BOND STREET, LONDON W1 1DA.