198,868 SQ FT

J6 M53 · ELLESMERE PORT · CH65 1BL





AVIATOR PARK

Aviator Park is a new build two unit development set within a prime North West industrial and logistics location. Aviator 80 has been let to Gwynedd Shipping.

Aviator 200 is ready for immediate occupation.

AVIATOR 200 198,868 SQ FT



18 CAR CHARGING SPACES



1.5 MVA POWER SUPPLY



R 75 M



24 LOADING DOORS




3 LEVEL ACCESS DOORS



172 CAR PARKING SPACES



10% ROOF LIGHTS

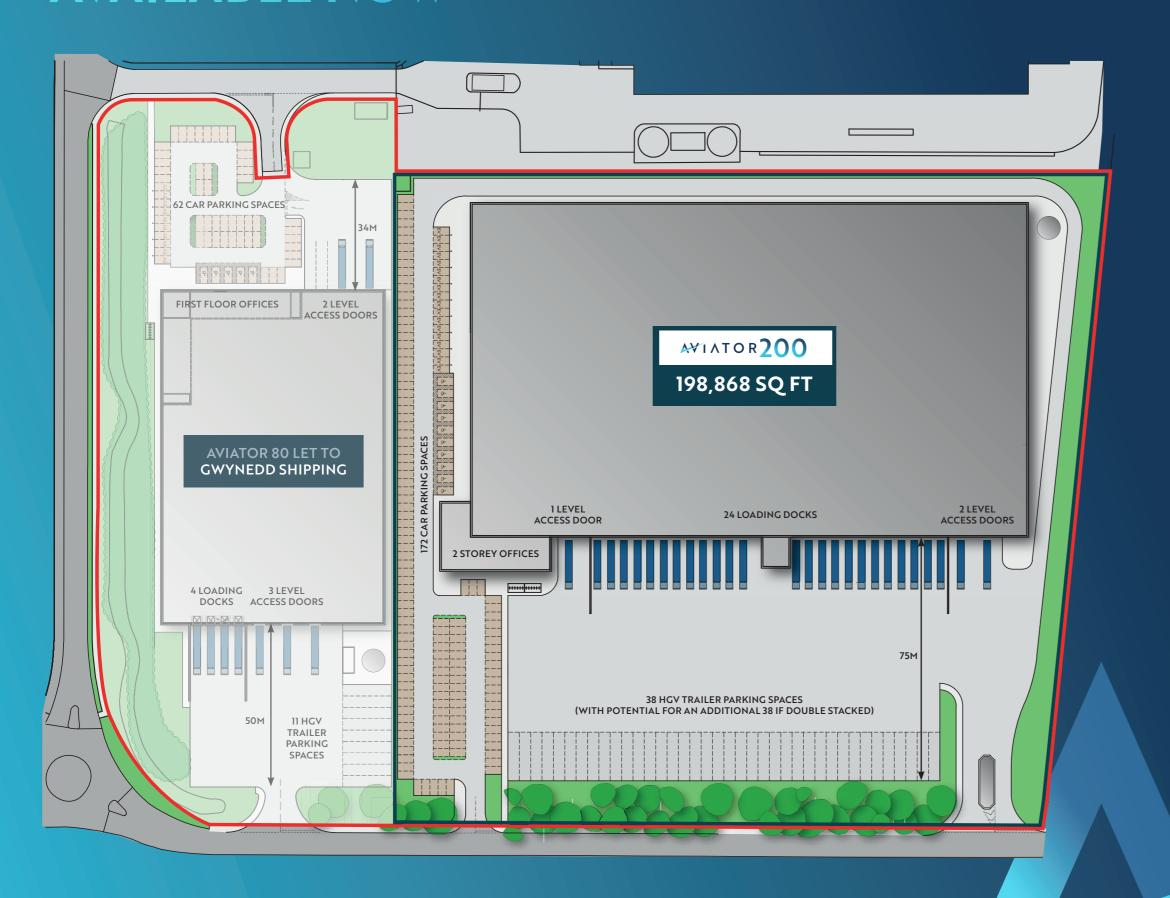








A NEW INDUSTRIAL/DISTRIBUTION UNIT AVAILABLE NOW



Total size (GIA)	18.475.5	198.868
2 storey hub office	150.8	1,623
2 storey office	875.7	9,426
Warehouse	17,449	187,819
AVIATOR 200	SQM	SQ FT

172 Car Parking spaces (including 10 accessible spaces)

18 EV Charging Points

24 Cycle Spaces

38 HGV Trailer Parking Spaces (with potential for an additional 38 if double stacked)

75m Service Yard depth

24 Loading Docks

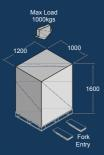
3 Level access doors

15.5m Clear internal height

10% Rooflights

50KN Warehouse Floor Loading

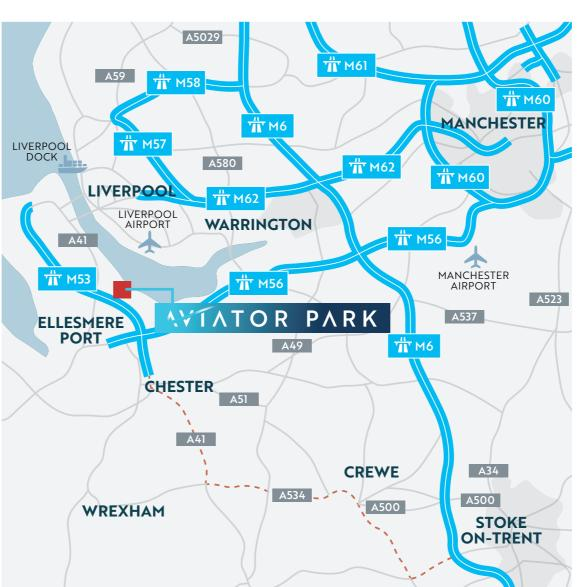
1.5 MVA Power Supply



Wide Aisle Pallet Count - 24,932 VNA Pallet Count - 39,168







MOTORWAYS

J6 / M53	0.8 miles	2 mins
J15 / M56	5.4 miles	8 mins
J20 / M6	23 miles	25 mins

CITIES

Chester	11 miles	21 mins
Liverpool	18 miles	26 mins
Warrington	22 miles	33 mins
Manchester	41 miles	59 mins
Stoke-on-Trent	54 miles	1 hr 3 mins

AIRPORTS

Manchester Airport	33 miles	35 mins
Liverpool Airport	19 miles	51 mins
Fast Midlands Airport	101 miles	1 hr 49 mins

SEA PORTS

Liverpool Port	15 miles	35 min

Source: Google Maps

AVIATOR PARK

Postcode: CH65 1BL

What3Words: ///fired.senior.boots





Andy Hall 07824 525 821 andy.hall@mlagency.co.uk

Georgina Thompson 07793 461 360

georgina.thompson@mlagency.co.uk



Jon Thorne 07738 735 632 Jon@b8re.com

Alex Perratt 07951 277 612 Alex@b8re.com AVIATORPARK.CO.UK

A DEVELOPMENT BY



