Cramlington Rockets Player Roles



Junior Section

What's my role again?





Index:

Page 1— Full Back

Page 2- Winger

Page 3- Centre

Page 4– Stand Off

Page 5—Scrum Half

Page 6—Hooker

Page 7—Loose Forward

Page 8 —Second Row

Page 9— Prop

Page 10— Kick Offs

Page 11—Attack

Page 12—Defence



<u>lm a</u> <u>full back and</u> <u>l need to;</u>



- Catch all high and low kicks.
- 2. Talk to my defence and tell them where to stand.
- 3. Tackle the person if they break through our defence.



<u>lm a</u> <u>Winger</u> <u>and I need</u> <u>to;</u>



- Catch all high and low kicks.
- 2. Take the ball up when we are in our own half.
- 3. Stay on my wing so I can score try's.



<u>lm a</u> Centre and I need to;



- Stay on my side in attack and defence.
- 2. Make sure I tackle strongly.
- 3. Talk to my winger especially when defending.



<u>Im a</u> <u>Stand Off</u> <u>and I need</u> <u>to;</u>



- 1. Spread the ball around the field.
- 2. Deliver good attacking and defending kicks.
- 3. Organise players around me.



<u>Im a</u> Scrum Half and I need to;



- Support my stand off to spread the ball around the field.
- Deliver good attacking and defending kicks.
- 3. Organise players around me.



<u>lm a</u> Hooker and I need to;



- Organise my forwards around the field.
- 2. Support the ball carrier at all times.
- 3. Work hard defensively in the middle of the pitch.



<u>lm a</u> <u>Loose</u> <u>Forward and</u> <u>I need to;</u>



- Be able to pass and kick if my teams needs me to.
- 2. Support the ball carrier at all times.
- 3. Run hard with the ball.



<u>Im a</u> <u>Second Row</u> <u>and I need</u> <u>to;</u>



- Work the hardest in the team.
- 2. Take lots of drives.
- 3. Make lots of tackles.



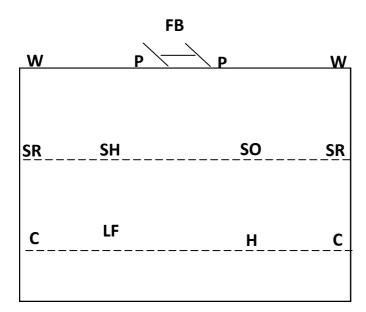
<u>lm a</u> <u>Prop and l</u> <u>need to;</u>



- 1. Work very hard for the time that I am on the field.
- 2. Take lots of drives.
- 3. Make lots of tackles.

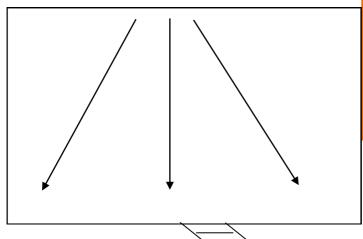


Receiving Kick Off



Taking A Kick Off

W C SO SR P LF H P SR SH C W



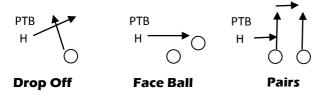


Attack

At this level the three most important things in attack are;

- 1. We go forward with the ball.
- We are making an effort to play the ball quickly.
- 3. We are beginning to understand about field position i.e. we don't turn the ball over within our own 20.

Below are 3 simple ruck plays you may want to introduce.



Everything played at the advantage line!



Defence

At this level the three most important things in defence are;

- 1. We have line speed.
- 2. The 1st of contact is the ball.
- 3. We are getting numbers in the collision and are trying to slow the play the ball down.

Remember!!!

1st Person = <u>BALL!!!</u> (max call)

2nd Person = Support (Ribs)

3rd Person = Shoot (legs)

On the floor the golden rule is......

First one in is the last one out.

