
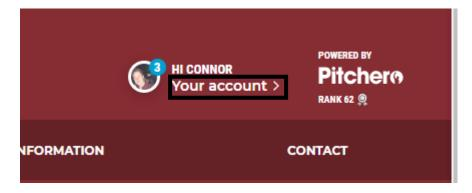


As we enter the 2020/2021 season on the back of Covid- 19 we are having to ensure that registers are kept so that in the event of a positive result from any member of the hockey club, we must be able to demonstrate who attended training and matches. Below is a guide in how we will be tracking and we ask that you set your availability for training and matches.

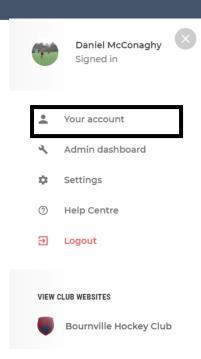
Step 1: Log onto www.Bournvillehc.co.uk



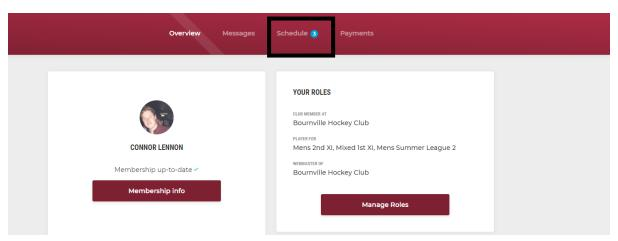
Step 2: Click onto the "Your account" button found on the top right hand side



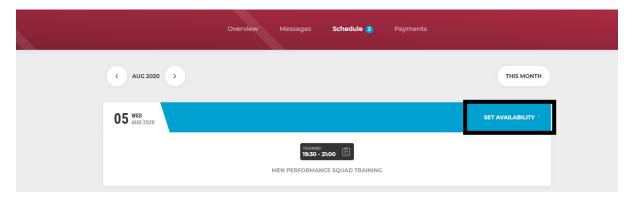
**Step 3:** Once you've clicked "Your account" it will bring up a side menu like below, you will need to click the "Your account" button.



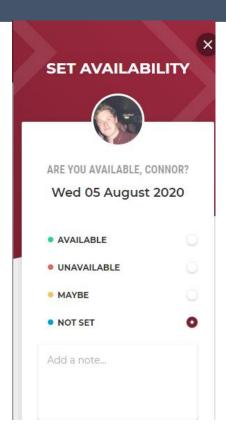
Step 4: You should now see a screen similar to the below, click "Schedule"



**Step 5:** Having clicked schedule you will see a screen like below, where you can see all training sessions and matches coming up. Please click the "Set Availability" button.



**Step 6:** Having clicked the "Set Availability" button, a side menu will load give you the below options. Please set as appropriate if you put maybe please leave a note to assist the captains.



Step 7: Once you've set your availability it should show the below.

