

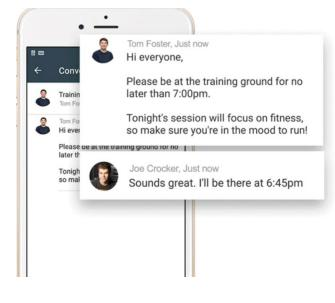
TUNBRIDGE WELLS HOCKEY CLUB – PITCHERO MESSAGING WITH THE PITCHERO **MANAGER** MOBILE APP



Send messages to instantly communicate with your players / coaches / parents / training group with the Manager app's messaging system.

Filter members by team, group, role, gender (plus many others) to quickly pinpoint a number of members to communicate within the same message.

Alternatively, search for a specific user to add them to your conversation.



When someone replies, you'll be alerted via push notification and email, meaning you're never out of the loop on your club's latest goings on.

Please use this platform responsibly and for all hockey matters.

Any inappropriate content should be reported.

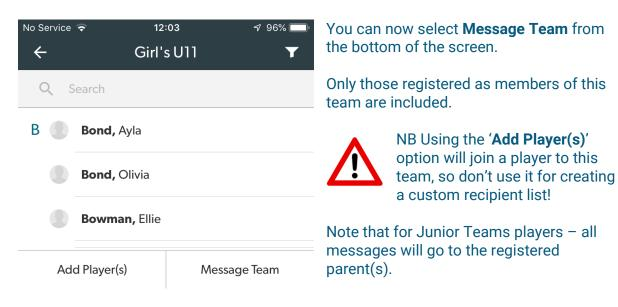
There are 2 places from which you can send messages using the Manager App

1. From the **Members** Tab at the bottom of the screen

Boy's U14



Then select the Team or Group you wish to message:



You can also FILTER recipients...click the Filter icon



Now select how you wish to filter, e.g. by **Role**...And then select the Role you want to filter by, e.g. **Coach**:

			← Role	
No Service ᅙ	12:44	-7 91% 🔲 (Parent	
Cancel	Filters	Done	Club Official	
Role		All	Player	
Group		All	Supporter	
ls registered		All	Coach	\checkmark
Receiving email		All	Team Admin	
genun			Webmaster	
			Club Member	

Go back <- and then Hit 'Done' at the top right of the screen, and you now have a filtered list, showing only Coaches of the team.

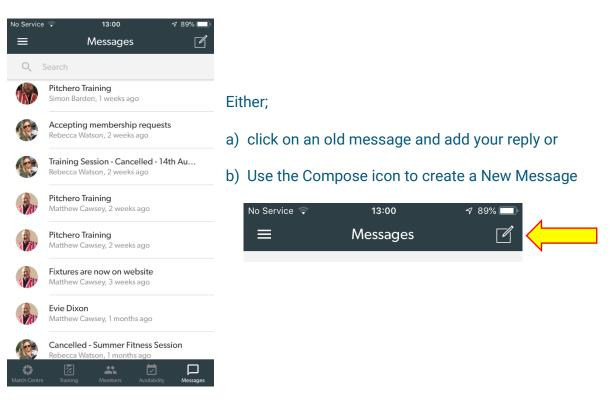
You can now 'Message Team' as above.

2. From the **Messages** Tab at the bottom of the screen



The functionality here is the same as previously described in Section 1 with two small differences;

- There is no FILTER option
- You can see a history of / and reply to old messages



--- End of Document ---