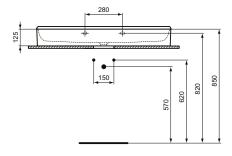
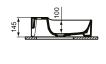


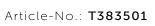
Basin Conca











Basin 100cm grinded underneath

Conca wall-mounted basin with 1 taphole punched, without overflow. Grinded underneath: suitable for worktop installation. Assembly with free waste (separate order). In case of installation with mixer with pop-up waste, please, order A960200AA Elongated pop-up rod. Please see the Atelier Collections Catalogue/Price list for Recommended equipment.

Colour: 01 - White

Features: .With an overflow

More product details:

Type: Wall mounted / pedestal Mounting: Wall mounted! Worktop instal-

lation

Style: Contemporary

Accreditations: DIN EN 14688 CL 00, DIN EN 31

Tap Holes: 1
Net Weight (kg): 25,4
Material: Fine fireclay

Designer: Palomba Serafini Associati

Height (mm): 165 Width (mm): 1000 Depth (mm): 450

Shape: Squared / Rectangle

Certificate Number: EN 14688 Installation: Wall-mounted