



THE BOULEVARD

BEAUTIFULLY DESIGNED HOMES

The Boulevard, Middlebeck is an exciting collection of 160 beautiful 2, 3 and 4 bedroom homes from Countryside.

Conveniently located less than 2 miles from Newark town centre and a short distance from the stunning Riverside National Park, the added benefits of excellent transport links and easy access to local amenities makes The Boulevard a perfect location, with something for everyone.

Each and every one of our homes features our luxury specification, so whether you're a homeowner looking to make your next move or taking your first steps onto the property ladder, The Boulevard is the perfect place to call home.





LOCAL AREA...

The thriving town of Newark has plenty to offer in the way of historical landmarks, as well as modern local amenities.

The town centre has the iconic Newark Castle which is known for its key part in the War of the Roses in the 15th century.

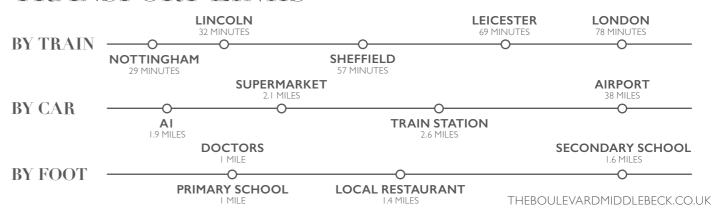
For a great family day out, tours and visits can be booked in advance.

For a leisurely stroll, the Riverside Park offers great views as well as a children's playground and an on-site café for those all-important ice creams!

From well-known high street names to small independents, Newark has a superb range of shops to cater to all tastes. A convenient selection of reputable supermarkets are also within good proximity.

For local eateries Newark also has plenty to offer, so whether you're looking for a meal with friends and family or to sample the latest cocktails, there's something for everyone to enjoy.

TRANSPORT LINKS











HELP TO BUY

Buying a beautiful new property can be one of the most exciting things you can do. So you'll be thrilled to know that you don't need a huge deposit to make your dream come true.

The Government-backed Help to Buy scheme can work for you if you want to get onto the property ladder, get a bigger home, or just make your monthly repayments more affordable.

The current scheme is designed to help both first-time buyers and existing and previous homeowners by making mortgages more affordable when buying a new build home.

How it works...

With Help to Buy you only need a deposit of 5%* of the property's purchase price, because the Government will lend you a further 20%#. That means you'll have a 75% mortgage and 100% ownership of your beautiful new home.

On a property worth £200,000:

5% Deposit – £10,000

20% Government loan – £40,000

75% Mortgage – £150,000

*5% deposit is applicable with the Government's Help to Buy scheme and is available to first-time buyers, as well as existing and previous homeowners.

#20% Government-backed Equity Loan and 75% Mortgage subject to status. †Terms and conditions apply.

The benefits of Help to Buy...

- You only need a 5% deposit
- You can receive a Government backed 20% equity loan
- The equity loan is interest free for the first 5 years
- You will have 100% ownership of your home
- You can access competitive mortgage rates[†]
- You can have lower monthly repayments





THEBOULEVARDMIDDLEBECK.CO.UK

WHY BUY **NEW?**

Building a better future and caring for the environment, Countryside creates quality, eco-friendly and sustainable homes in the best locations.


Our outstanding range of new homes are designed for modern living, offering lower environmental impact, running costs and maintenance. These provide compelling reasons to choose a new home from Countryside. In recognition of this, we have received more than 100 awards for sustainability since 2000.

A new home from Countryside is on average 6.5 times more energy efficient than one built just 30 years ago.

Our developments contribute to a higher quality of life by protecting the environment, promoting social cohesion and strengthening the local economy.

We achieve this through building attractive residential areas with their own architectural character and identity, green open spaces and convenient transport links to essential local amenities such as schools and shops.

In addition, our new homes are well designed, comfortable, safe, adaptable and wherever possible they are constructed from materials that have a reduced impact on the environment.



CUSTOMER STORIES



Linda, Martin & Katie

"The standard of design and layout of the homes is high. We could see that the open-plan layout was spacious and light – just what we wanted for our family."





Elisha & Mike

"The Help to Buy scheme was really useful and easy, I'd definitely recommend it to anyone.

The most exciting thing about the whole process is just being in a home that is completely ours."

Blackberry Vale



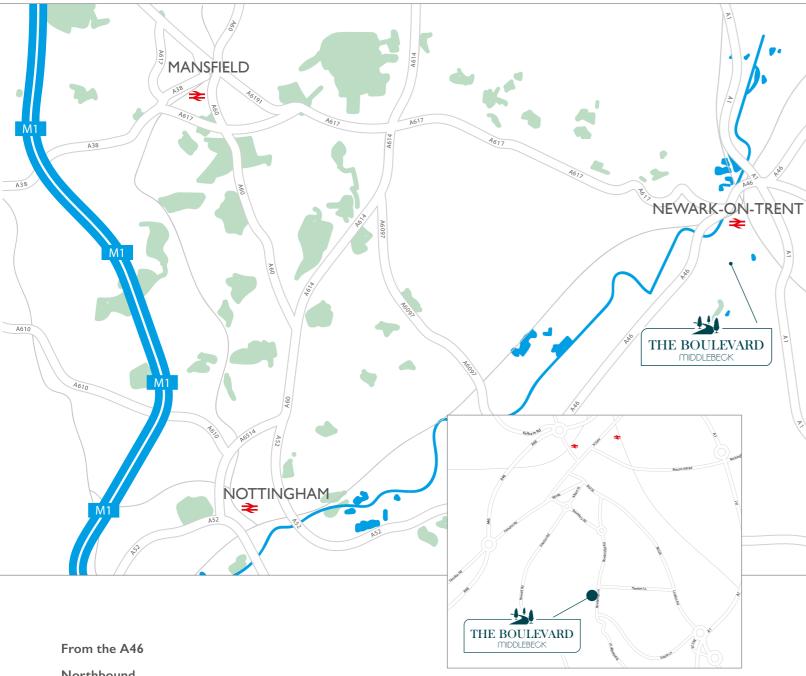
ames

"The thought of a new build really appealed to me, as you get the luxury of everything already being done for you."

Wren Green

THEBOULEVARDMIDDLEBECK.CO.UK

HOW TO FIND US



Northbound

Head north-east towards Newark-On-Trent. At the roundabout, take the 3rd exit onto Farndon Road/B6166 and turn right onto Boundary Road. When you get to the second roundabout, take the 2nd exit onto Bowbridge Road and continue onto Bowbridge Lane where you will reach The Boulevard Sales and Marketing Suite.

Southbound from the AI

Take the B6326 exit towards Balderton/Newark/Claypole. At the roundabout, take the 4th exit onto B6326. At the roundabout, take the 1st exit onto London Road/B6326. Continue on London Road/B6326 for 0.6 miles turning left onto Hawton Lane. At the end of Hawton Lane, turn left onto Bowbridge Lane where you will shortly arrive at The Boulevard Sales and Marketing Suite on your right.

FOR YOUR SAT NAV: NG24 4EF

Directions are taken from Google maps and are intended as a guide.





©Countryside_Inspire







WHAT'S INCLUDED IN YOUR NEW HOME?

KITCHENS

- Choose from a selection of custom designed kitchens with laminate worktops[†]
- Upstands to worktops
- Kitchen units with soft closers and bookcase in kitchen island (selected homes only)
- Stainless steel 11/2 bowl sink
- Single lever mixer taps
- Integrated double electric oven with five ring gas hob and glass splashback*
- Glass/stainless steel chimney hood
- Pelmet lights
- Integrated fridge-freezer
- Chrome LED downlights
- Chrome effect sockets & USB points

BATHROOMS

- White bathroom suite with shower over bath#
- Fitted glass screen above bath where no separate shower enclosure within the same bathroom. Some housetypes feature an en-suite
- White porcelain washbasin with chrome mixer tap and pop-up waste
- Vanity unit to family bathroom and en-suite
- Porcelanosa tiles, with half height tiling to bath, full height tiling to shower cubicles
- Heated chrome towel rail with summer setting
- Polished edge mirror
- Chrome LED downlights
- Glass shelving with lighting behind bath*

INSIDE YOUR HOME

- Gas-fired boiler heating system
- Compact radiators
- Mains powered smoke detectors
- Contemporary V groove skirting boards and architraves
- Internal woodwork painted brilliant white gloss ash handrails to stairs
- Oak foil internal doors with polished chrome door furniture
- Whole house ventilation system

OUTSIDE YOUR HOME

- Skylight windows
- White UPVC windows and French doors with double-glazed units
- Polished chrome front door furniture
- Outside tap
- Turf, shrubbery and fencing to front and rear gardens where applicable

SECURITY

- Exterior lights to front and rear
- 1.8 metre timber fencing to garden between houses
- Multi-point locking system to front and French doors

GENERAL

- Chrome effect sockets and switch faceplates featured downstairs
- White plastic sockets and switch faceplates elsewhere
- Energy-efficient LED lighting
- White matt emulsion to walls and ceilings

All the below come as part of our integrated multimedia points:

- Telephone points provided in living room and master bedroom
- Multimedia points in living room, master bedroom and family area
- USB charging points

PERSONALISE

Reserve your home early and you can personalise to your own taste by choosing your kitchen, worktops, tiles and vanity units free of charge from our extensive range[†].

Take inspiration from our stunning showhomes that demonstrate our wide variety of options and finishes available.



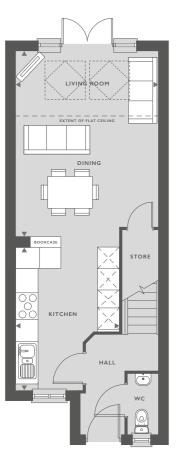
Images may include items of non-standard specification. Please see our Sales Consultants for further details.

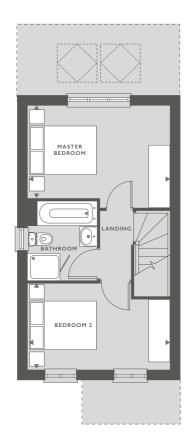


THE ESK

TWO BEDROOM HOME

753 SQFT 69.9 M²





FEATURES:

- Open-plan kitchen/dining and living room
- Impressive skylight windows and French doors leading to rear garden
- \bullet Convenient downstairs storage cupboard and WC $\,$
- Three well-proportioned bedrooms
- Modern family bathroom with separate shower cubicle decorated with Porcelanosa tiles

GROUND FLOOR

KITCHEN	2.88M X 4.01M	9'6"X 13'2"
DINING/LIVING	3.97M X 5.17M	13' X 17'

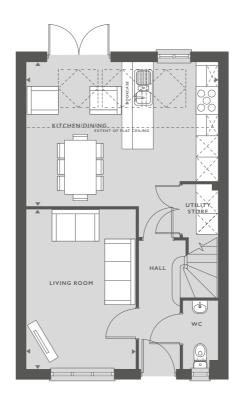
FIRST FLOOR

THOTTLOOM			
MASTER BED	DROOM	3.97M X 2.58M	13' X 8'6"
BEDROOM 2	2	3.97M × 2.43M	13' X 8'

THE LONGFORD SEMI

THREE BEDROOM HOME

893 SQFT 82.9 M²





FEATURES:

- Stylish open-plan kitchen/dining room
- Impressive skylight windows and French doors leading to rear garden
- Spacious separate living room
- \bullet Three well-proportioned bedrooms
- Modern family bathroom with separate shower cubicle decorated with Porcelanosa tiles

GROUND FLOOR

KITCHEN/DINING	5.39M × 4.07M	17'8" X 13'4
LIVING ROOM	3.09M X 4.49M	10'2" X 14'9

FIRST FLOOR

MASTER BEDROOM	2.74M X 3.40M	9' X 11'2''
BEDROOM 2	2.74M X 3.06M	9'×10'1"
BEDROOM 3/STUDY	1.97M X 2.56M	6'6" × 8'5"

Skylight windows





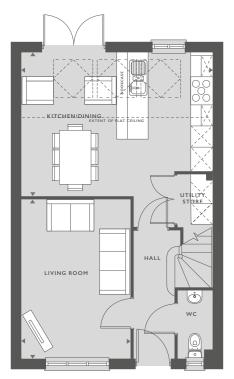


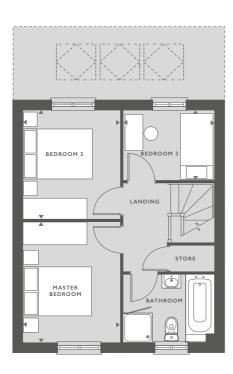


THE LONGFORD

THREE BEDROOM HOME

893 SQFT 82.9 M²





FEATURES:

- Stylish open-plan kitchen/dining room
- Impressive skylight windows and French doors leading to rear garden
- Spacious separate living room
- Three well-proportioned bedrooms
- Modern family bathroom with separate shower cubicle decorated with Porcelanosa tiles

GROUND FLOOR

KITCHEN/DINING ROOM	4.07M X 5.34M	13'4" X 17'6"
LIVING ROOM	4.49M X 3.08M	4'7'' × 0' 0''

FIRST FLOOR

MASTER BEDROOM	3.40M X 2.73M	11'2"×9'
BEDROOM 2	3.06M X 2.73M	10'1"×9'
BEDROOM 3	2.54M X 1.94M	8'3" × 6'4"

THE NEW ASHBOURNE

THREE BEDROOM HOME

991 SQFT 92.1 M²



FEATURES:

- Stylish open-plan kitchen/dining room
- Impressive skylight windows and French doors leading to rear garden
- Spacious separate living room with beautiful bay window
- Master bedroom with en-suite
- Two further well-proportioned bedrooms
- Modern family bathroom
- Single garage

GROUND FLOOR

KITCHEN/DINING ROOM	5.29M X 3.41M	17'4" X 11'2"
LIVING ROOM	4.5 IM X 3.14M	14'9'' × 10'3''

FIRST FLOOR

MASTER BEDROOM	2.82M × 3.70M	9'3" × 12'2"
BEDROOM 2	3.02M X 3.18M	9'11''×10'4''
BEDROOM 3	3.02M × 2.50M	9'9'' × 8'2''













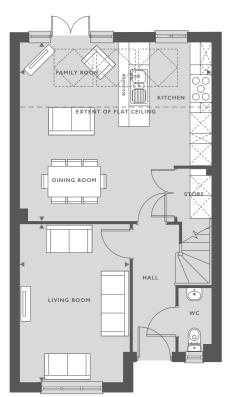


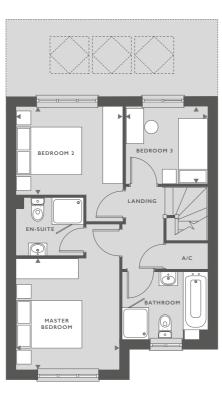


THE BLYTH

THREE BEDROOM HOME

1002 SQFT 93.1 M²





FEATURES:

- Stylish open-plan kitchen/dining room
- Impressive skylight windows and French doors leading to rear garden
- Spacious separate living room
- Convenient downstairs store room and WC
- Master bedroom and en-suite with shower cubicle • Two further well-proportioned bedrooms
- Modern family bathroom decorated with

GROUND FLOOR

Porcelanosa tiles

KITCHEN/DINING 5.55M X 5.23M 18' X 17'1" LIVING ROOM 3.18M X 4.58M 10'5" X 15'

FIRST FLOOR

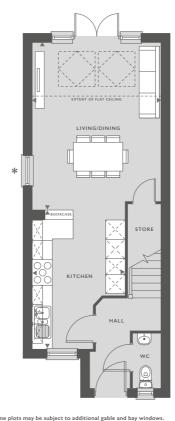
MASTER BEDROOM	2.96M X 3.22M	9'8" × 10'6"
BEDROOM 2	3.08M × 2.58M	10'1"×8'5"
BEDROOM 3	2.37M × 2.23M	7'9'' X 7'3''

Skylight windows

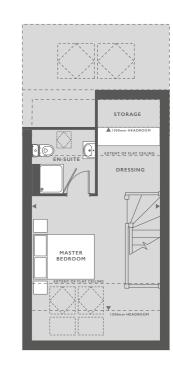
THE NEW STAMFORD

THREE BEDROOM HOME

1005 SQFT 93.4 M²







FEATURES:

- Open-plan kitchen/dining and living room • Impressive skylight windows and French doors
- leading to rear garden • Convenient downstairs store room and WC
- Private master bedroom with en-suite, dressing area and skylight windows
- Two further well-proportioned bedrooms
- Modern family bathroom

GROUND FLOOR

KITCHEN 2.90M X 4.46M 9'6" X 14'7" LIVING/DINING 3.92M × 5.02M 12'9" × 16'5"

FIRST FLOOR

BEDROOM 2 3.92M × 2.44M 12'10" × 8' 1.90M X 2.87M 6'3" X 9'5"

SECOND FLOOR

MASTER BEDROOM 3.92M X 5.61M# 12'10"X 18'5" #HEADROOM OVER 1.5M











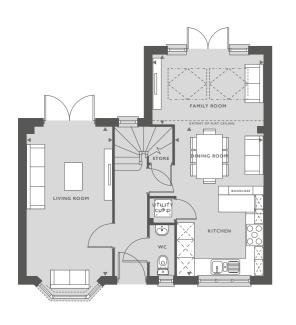


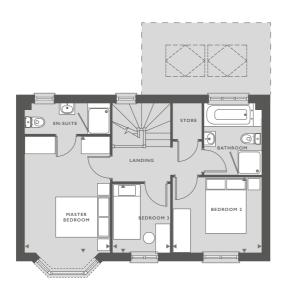


THE FOSS

THREE BEDROOM HOME

1039 SQFT 96.5 M²





FEATURES:

- Stylish open-plan kitchen and dining/family room
- Impressive skylight windows and French doors leading to rear garden
- Spacious separate living room with French doors
- Master bedroom with en-suite
- Two further well-proportioned bedrooms • Modern family bathroom with separate
- shower cubicle

GROUND FLOOR

KITCHEN/DINING	5.24M × 3.05M	17'2"×10'
FAMILY ROOM	3.82M X 2.40M	12'5" × 7'8"
LIVING ROOM	5.14M × 2.93M	16'9" × 9'6"

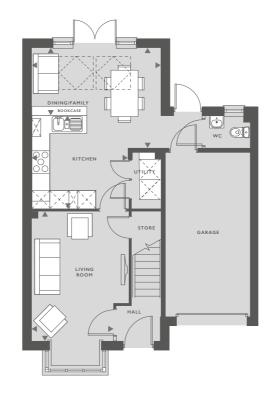
FIRST FLOOR

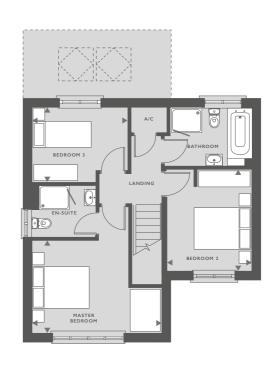
MASTER BEDROOM	3.99M X 2.93M	13'1"×9'7"
BEDROOM 2	3.05M × 2.58M	10' × 8'5"
BEDROOM 3	2.36M X 1.98M	7'8'' × 6'5''

THE NEW WALTON

THREE BEDROOM HOME

1028 SQFT





FEATURES:

- Stylish open-plan kitchen and dining/family room • Impressive skylight windows and French doors leading to rear garden
- Spacious separate living room with beautiful bay window
- Convenient downstairs utility room, WC and integral garage access
- Spacious master bedroom with en-suite
- Two further well-proportioned bedrooms
- Modern family bathroom with separate shower cubicle and bath decorated with Porcelanosa tiles

GROUND FLOOR

KITCHEN	$3.40M \times 3.22M$	11'2"×10'7"
DINING/FAMILY	4.28M × 3.29M	14'1'' X 10'11 (L SHAPE)
LIVING ROOM	4.30M X 2.71M	4' "×8' "

FIRST FLOOR

MASTER BEDROOM	3.07M X 4.27M	0' "X 4' "
BEDROOM 2	3.38M X 2.82M	11'1"×9'3"
BEDROOM 3	2.50M X 3.18M	8'2"×10'5"







All gable and by windows are plot specific and subject to change. Please note, overall square footage is based on structural dimensions. Dimensions listed are to be used as a guideline, the working drawings should be used for definitive measurements. Dimensions do not incl
The external elevations, architectural detailing and floor plans of individual housetypes may vary from those illustrated. All room sites are approximate with maximum dimensions. Furniture positioning is indicative only, wardrobes are not included and are only there for illust Please ask our Sales Consultant for detailed information. While every effort has been made to ensure that the information contained in this leaflet is correct, it is designed specifically as a guide and Countryside Properties Ltd. reserve the right to amend the specifications without notice. This does not constitute or form any part of contract or sale. Images are indicative only. Countryside Properties 12th February 2020. The New Walton, Revision 0, RB 8335.002.





THE ASHOP

THREE BEDROOM HOME

1075 SQFT 99.87 M²



FEATURES:

- \bullet Stylish open-plan kitchen and dining/family room
- Impressive skylight windows and French doors leading to rear garden
- Master bedroom with en-suite
- Two further well-proportioned bedrooms
- Modern family bathroom

GROUND FLOOR

KITCHEN/DINING/ FAMILY ROOM	5.99M × 5.25M	19'7" X 17'2"
LIVING ROOM	4.32M X 3.06M	14'2" X 10'

FIRST FLOOR

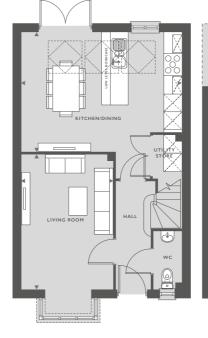
MASTER BEDROOM	3.06M X 3.60M	10' X 11'8''
BEDROOM 2	2.61M X 3.16M	8'6" × 10'4"
BEDROOM 3	2.54M X 2.11M	8'3" × 6'9"

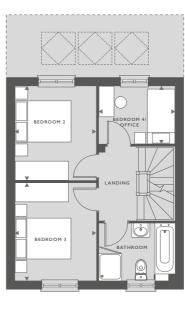
Skylight windows

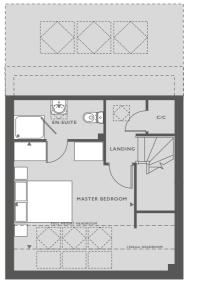
THE DUNHAM

FOUR BEDROOM HOME

1199 SQFT 111.4 M²







FEATURES:

- Stylish open-plan kitchen/dining room
 Impressive skylight windows and French doors
- Spacious separate living room with beautiful
- bay window
- Convenient downstairs utility room, WC and integral garage access
 Private master bedroom with en-suite and
- skylight windows
- Three further well-proportioned bedrooms
- Modern family bathroom with separate shower cubicle

GROUND FLOOR

KITCHEN/DINING	5.34M X 4.02M	17'5" × 13'2"
LIVING ROOM	3.08M X 4.52M	10'1"× 14'8"

FIRST FLOOR

BEDROOM 2	$2.73M \times 3.28M$	9' × 10'8''
BEDROOM 3	2.73M X 3.17M	9' × 10'4''
BEDROOM 4/OFFICE	2.53M X 1.93M	8'3" × 6'3"

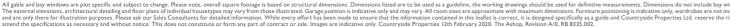
SECOND FLOOR



Skylight windows

C/C = Cylinder cupboard









THE LYMINGTON

FOUR BEDROOM HOME

1215 SQFT 112.8 M²



FEATURES:

- Stylish open-plan kitchen/dining room
- Impressive skylight windows and French doors leading to rear garden
- Spacious separate living room with beautiful bay window
- Convenient downstairs WC and integral garage access
- Spacious master bedroom with en-suite
- Three further well-proportioned bedrooms
- Modern family bathroom

GROUND FLOOR

 KITCHEN/DINING ROOM
 5.62M × 5.24M
 18'5" × 17'2"

 LIVING ROOM
 3.06M × 4.36M
 10' × 14'3"

FIRST FLOOR

MASTER BEDROOM	5.29M X 2.82M	17'4''X 9'3''
BEDROOM 2	2.94M X 3.60M	9'7'' × 11'8''
BEDROOM 3	2.60M X 3.06M	8'6"×10'
BEDROOM 4/OFFICE	2.54M X 2.00M	8'4'' X 6'6''

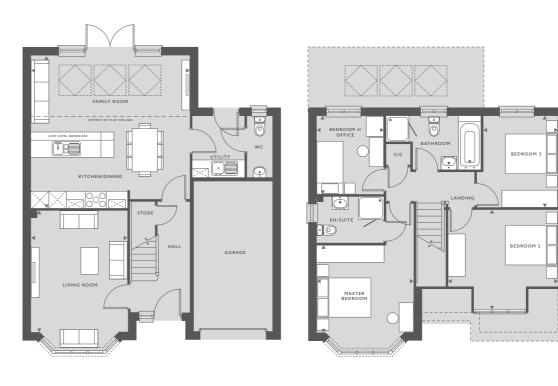
Skylight windows

C/C = Cylinder cupboard

THE OAKHAM

FOUR BEDROOM HOME

1317 SQFT 122.3 M²



FEATURES:

- Spacious living room with stylish bay window
- Stylish open-plan kitchen/dining room
- Impressive skylight windows and French doors leading to rear garden
- Convenient downstairs utility room, WC and integral garage access
- Master bedroom with en-suite and large bay window
- Three further well-proportioned bedrooms
- Modern family bathroom with separate shower cubicle decorated with Porcelanosa tiles

GROUND FLOOR

KITCHEN/DINING/ FAMILY ROOM	5.40M X 5.60M	17'9'' X 18' ²
LIVING ROOM	3.41M X 4.27M	14' X 11'2''

FIRST FLOOR

MASTER BEDROOM	3.41M X 3.05M	11'2'' × 10'
BEDROOM 2	3.90M X 3.68M	12'9'' × 12'1''
BEDROOM 3	2.62M X 3.22M	8'7'' × 10'6''
BEDROOM 4/OFFICE	2.39M × 2.76M	7'10"×9'1"


Skylight windows

C/C = Cylinder cupboard



All gable and bay windows are plot specific and subject to change. Please note, overall square footage is based on structural dimensions. Dimensions listed are to be used as a guideline, the working drawings should be used for definitive measurements. Dimensions do not include bay of The external elevations, architectural detailing and floor plans of individual housetypes may vary from those illustrated. All room sizes are approximate with maximum dimensions. Furniture positioning is indicative only, wardrobes are not included and are only there for illustration purpless as k our Sales Consultants for detailed information. While every effort has been made to ensure that the information contained in this leaflet is correct, it is designed specifically as a guide and Countryside Properties Ltd. reserve the right to amend the specifications as necess without notice. This does not constitute or form any part of contract or sale. Images are indicative only. Countryside Properties 12th February 2020. The Lymington, Revision 0, RB 333.002.





"Some plots may be subject to additional gable and bay windows.

All gable and aby windows are plot specific and subject to change. Please note, overall square footage is based on structural dimensions. Dimensions listed are to be used as a guideline, the working drawings should be used for definitive measurements. Dimensions do not include bay windows are plot specific and a subject to change. Please note, overall square floor plans of individual housetypes may vary from those elilustrated. All room sizes are approximate with maximum dimensions. Furniture positioning is indicative only, ward-obes are not included and are only there for illustration purp Please ask our Sales Consultants for detailed information. While every effort has been made to ensure that the information contained in first leaflet is correct, it is designed specifically as a guide and Countryside Properties Ltd. reserve the right to a mende the specifications as necessary.





THE STRATFORD

FOUR BEDROOM HOME

1344 SQFT 125 M²





FEATURES:

- Stylish open-plan kitchen and dining/family room with beautiful bay window
- Impressive skylight windows and French doors leading to rear garden
- Spacious separate living room with stylish bay window and French doors • Under the stairs storage, a compact utility room
- and a convenient downstairs WC
- Master bedroom with en-suite and bay window
- Three further well-proportioned bedrooms
- Modern family bathroom with separate shower cubicle and bath

GROUND FLOOR

KITCHEN	3.10M X 4.10M	10'2" × 13'5"
DINING	2.68M X 3.91M	8'9'' X 12'10''
FAMILY ROOM	2.15M X 3.70M	7'1" X 12'2"
LIVING ROOM	3.31M X 7.22M	10'11" × 23'8"

FIRST FLOOR

MASTER BEDROOM	4.05M X 3.31M	13'4" X 10'11"
BEDROOM 2	3.37M X 3.07M	' "X 0" "
BEDROOM 3	2.60M X 3.20M	8'6" × 10'6"
BEDROOM 4	2.24M X 3.07M	7'4"×10'1"

Skylight windows C/C = Cylinder cupboard

THE STRATFORD FCT

FOUR BEDROOM HOME

1357 SQFT 126 M²





FEATURES:

- Stylish open-plan kitchen and dining/family room with beautiful bay window
- Impressive skylight windows and French doors leading to rear garden
- Spacious separate living room with stylish bay window and French doors • Under the stairs storage, a compact utility room
- and a convenient downstairs WC Master bedroom with en-suite and bay window
- Three further well-proportioned bedrooms
- Modern family bathroom with separate shower cubicle and bath

GROUND FLOOR

KITCHEN	3.10M × 4.10M	10'2"× 13'5"
DINING	2.68M X 3.91M	8'9'' × 12'10''
FAMILY ROOM	2.15M × 3.70M	7'1"×12'2"
LIVING ROOM	3.31M X 7.22M	10'11" X 23'8"

FIRST FLOOR

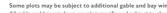
MASTE	R BEDROOM	$4.05M \times 3.31M$	13'4'' X 10'1
BEDRO	OOM 2	3.37M × 3.07M	' ' X
BEDRO	OOM 3	2.60M × 3.20M	8'6"×10'6"
BEDRO	OOM 4	2.24M X 3.07M	7'4'' × 10'1''

Skylight windows C/C = Cylinder cupboard











SITE PLAN





theboulevardmiddlebeck.co.uk

